RIGHT OF WAY PERMIT

INSTRUCTION PACKAGE



When do I need a ROW Permit?

Any work or obstruction within the ROW

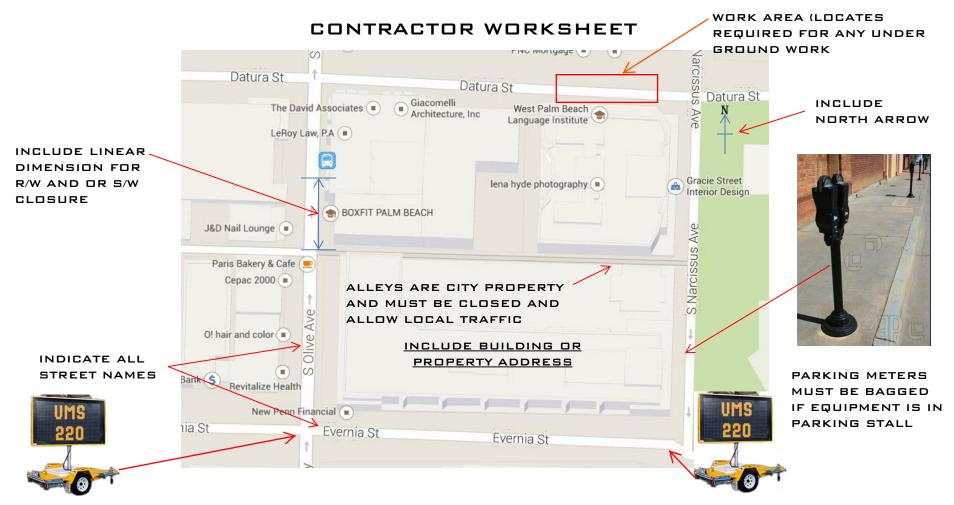
- Driveway Connections
- Crane or lift for pressure cleaning or painting
- Roadway construction
- Directional drill or bore pits
- Also include the complexity of the project.
- Permits must be submitted 10 Business days prior to start.
- Allow a minimum of 20 Business days for processing.
- PARKING ON CITY SIDEWALKS IS NOT ALLOWED



What do I need before I apply? Contractor Information Requirements (Not applicable for Owner/Builder) No fee, no form to register as a contractor

- Copy of State License or Copy of Palm Beach County Certificate of Competency
- Certificate of Liability Insurance.
- Certificate of Workers Comp Insurance or Copy of Workers Comp Wavier for qualifier of company.
- Liability and Workers Comp Insurance is to be made out to the CITY OF WEST PALM BEACH 401 Clematis St West Palm Beach, FI 33401.
- Copy of Local Business Tax Receipt from County or Municipality where your headquarters is located.
- Documentation must include your phone, e-mail (fax if Applicable).
- A site plan over aerial with City Utilities shown.
- Maintenance of Traffic Plan(s) must be placed over an aerial to show inferstructure. (Per Latest FDOT Standard 600 Series). VMS Boards (if required) must be in place 1 - 2 weeks prior to closure.
- If sidewalk is obstructed, a pedestrian maintenance of traffic is needed.
- If roadway is obstructed, a roadway maintenance of traffic is needed.
- City of WPB utilities identified.
- Preconstruction photos of existing sidewalk, roadway, curbing, etc.
- This application need to be notarized





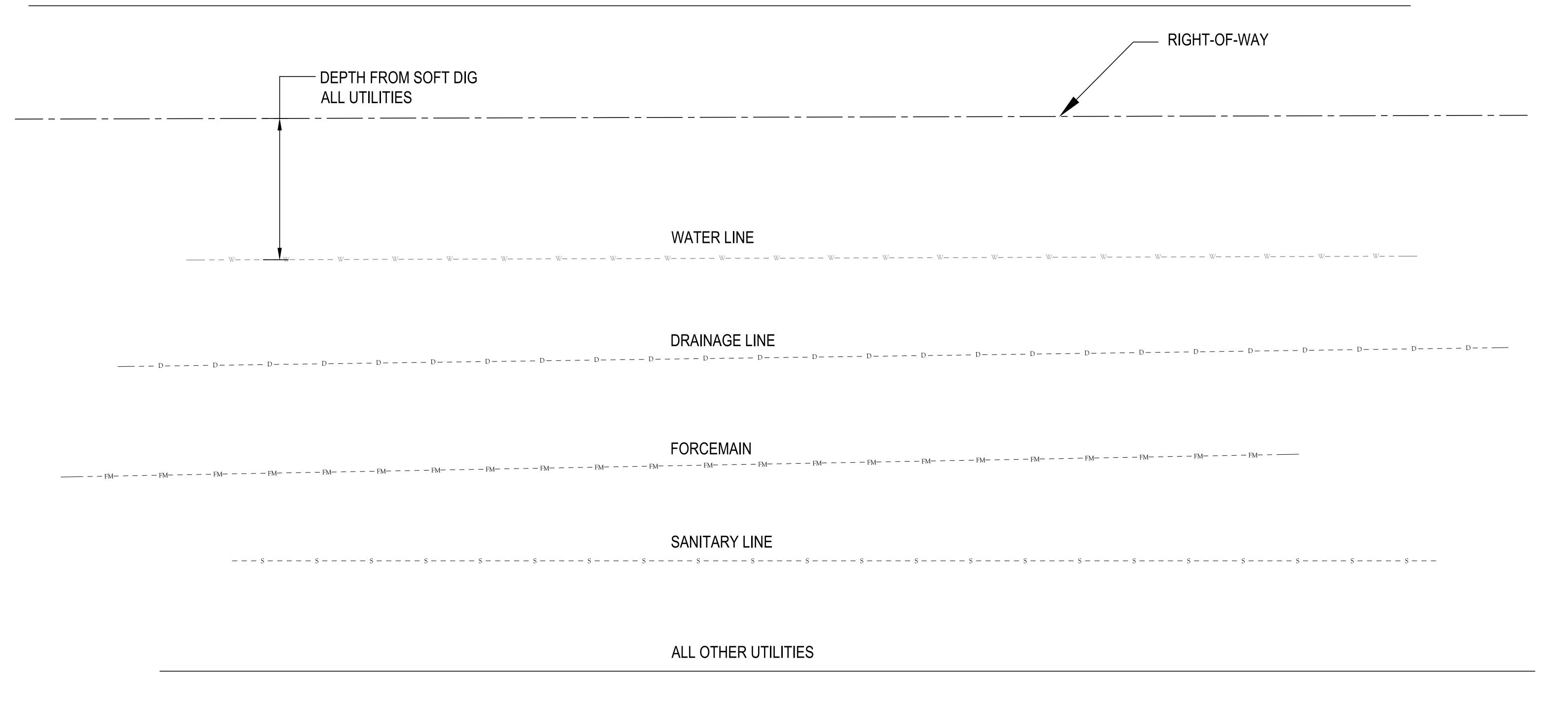
- 1. INDICATE WORK AREA(S) AND LINEAR DIMENSIONS FOR S/W AND R/W CLOSURE(S).
- 2. SPECIFY TYPE OF EQUIPMENT
- TO BE USED ON THIS PROJECT.
- 3. INDICATE STAGING AREA(S).
- BE IN PLACE 1-2 WEEKS PRIOR TO CLOSURE.

- 5. IF A CRANE IS REQUIRED INCLUDE MANUFACTURES INFORMATION.
- 6. INCLUDE A MOT PLAN FOR S/W AND/OR R/W CLOSURE. MUST BE A CERTIFIED PLAN.
- 4. VMS BOARDS (IF REQUIRED) MUST 7. INDICATE THE NUMBER OF DAYS 10. IF DUMPSTER OR POD IS REQUIRED R/W OR S/W WILL BE CLOSED.
- 8. IF SCAFFOLDING IS REQUIRED A COPY OF THE MANUFACTURE INFO IS REQUIRED. (FLORIDA BUILDING CODE 3306.7)
- 9. BARRICADES ARE REQUIRED FOR ANY EQUIPMENT LEFT OVER NIGHT.
 - INDICATE LOCATION AND NUMBERS OF DAYS.



ALL DRAWINGS TO BE OVER AERIALS SHOWING ALL UTILITIES

*LOCATE UTILITIES IN WORK AREA FOR ALL UNDER GROUND WORK

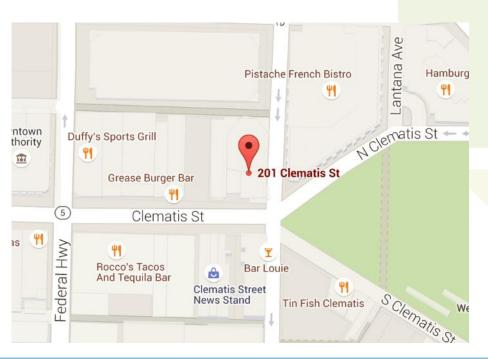


ALL **DIRECTIONAL BORES** SHALL BE IN ACCORDANCE WITH FDOT STANDARD SPECIFICATIONS FOR ROAD AND BRIDGE CONSTRUCTION SECTION 555, (LATEST VERSION) DIRECTIONAL BORES AND THE FDOT UTILITIES ACCOMMODATION MANUAL.

CONTACT CITY OF WEST PALM BEACH ENGINEERING SERVICE DEPT (JANTIS TARBILL 561-494-1079)
FOR ALL UNDERGROUND CITY UTILITIES INFORMATION

The Application

- Property address referenced a block number
- For Example: Block 200 of Clematis.
- How to find this information? Google





Common Issues

Work Zone not identified.

Duration not precise.

INSUFFICIENT MOT

DRAWINGS NOT OVER AERIALS SHOWING ALL UTILITIES

COPIES OF ALL CITY UTILITY & AS-BUILT DRAWINGS

INSUFFICIENT DETOUR ROUTES

MISSING MOT AND PEDESTRIAN MOT

INCORRECT PHASING OF CLOSURE

MUTCD CHAPTER 6 and CURRENT FDOT INDEX 600

https://www.fdot.gov/design/standardplans/current/default.shtm



Inspections

Inspections are required by the City to assure the Contractor/Home Owner is aware of any preexisting Conditions (cracked sidewalk or curb etc...), City Standards which may apply to the job and scope of work to be performed.

- **800 & 803** (Pre-Inspection & MOT Pre-Inspection): An onsite meeting with the Contractor/Home Owner and Coordinator to discuss scope of work, City Standards as they may apply to the job, any preexisting conditions (existing damage to the right-of-way) prior to the start of work.
- **801** (Pre-Inspection/Form Board): Prior to pouring concrete, laying asphalt, installing pipe, cable, conduit, etc... All conditions must meet City Standards.
- **802 & 805** (Final Inspection & MOT Removal): Meeting in the field with Coordinator & Contractor/Home Owner to make sure all aspects of the job were met and there is no damage to the area. This process is required to close the existing permit.
- **804** (MOT Daily Inspection): This is to insure all signs, cones, barrels,etc. are still in place within the work zone and all signs are sand bagged.



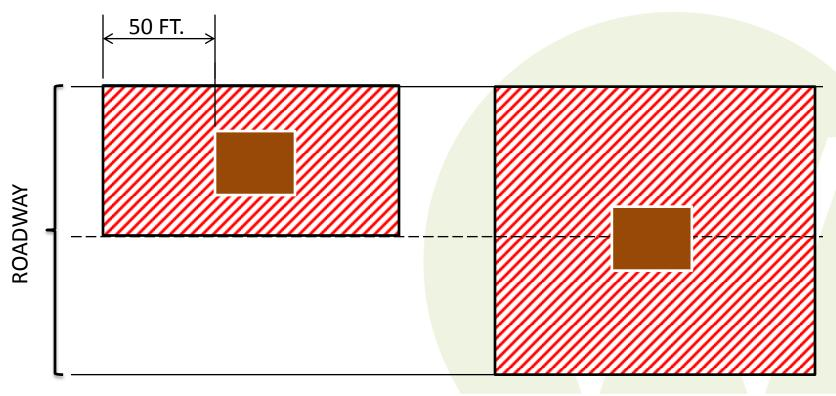
VMS BOARD REQUIREMENTS



VMS BOARDS MAY NEED TO BE PLACED ON NON CITY RIGHT-OF-WAYS, THESE WILL REQUIRE ADDITIONAL PERMITTING.

PLEASE USE SMALL FORMAT VMS BOARDS. MULTIPLE BOARDS MAY BE REQUIRED DUE THE SIZE OF THE PROJECT.

Trench Restoration





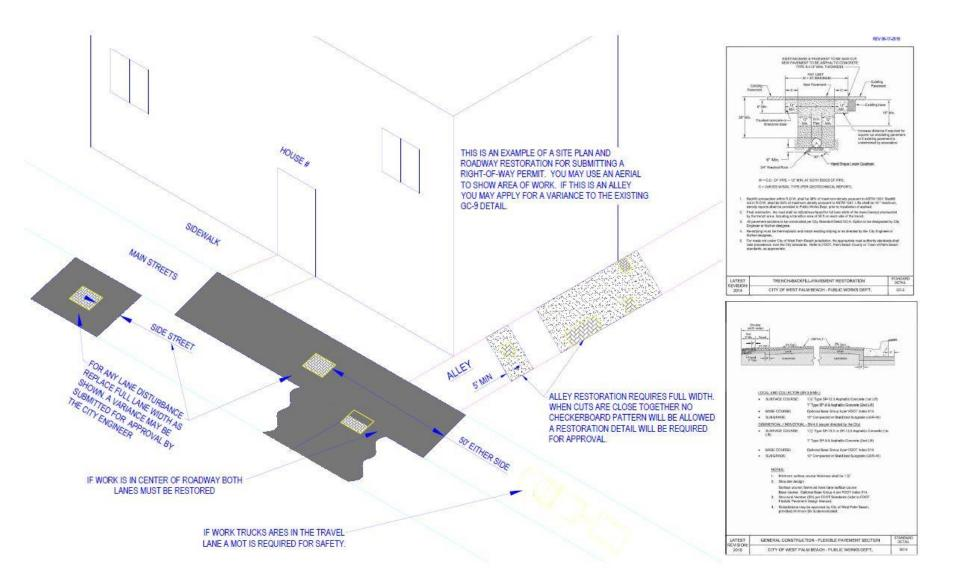
TRENCH

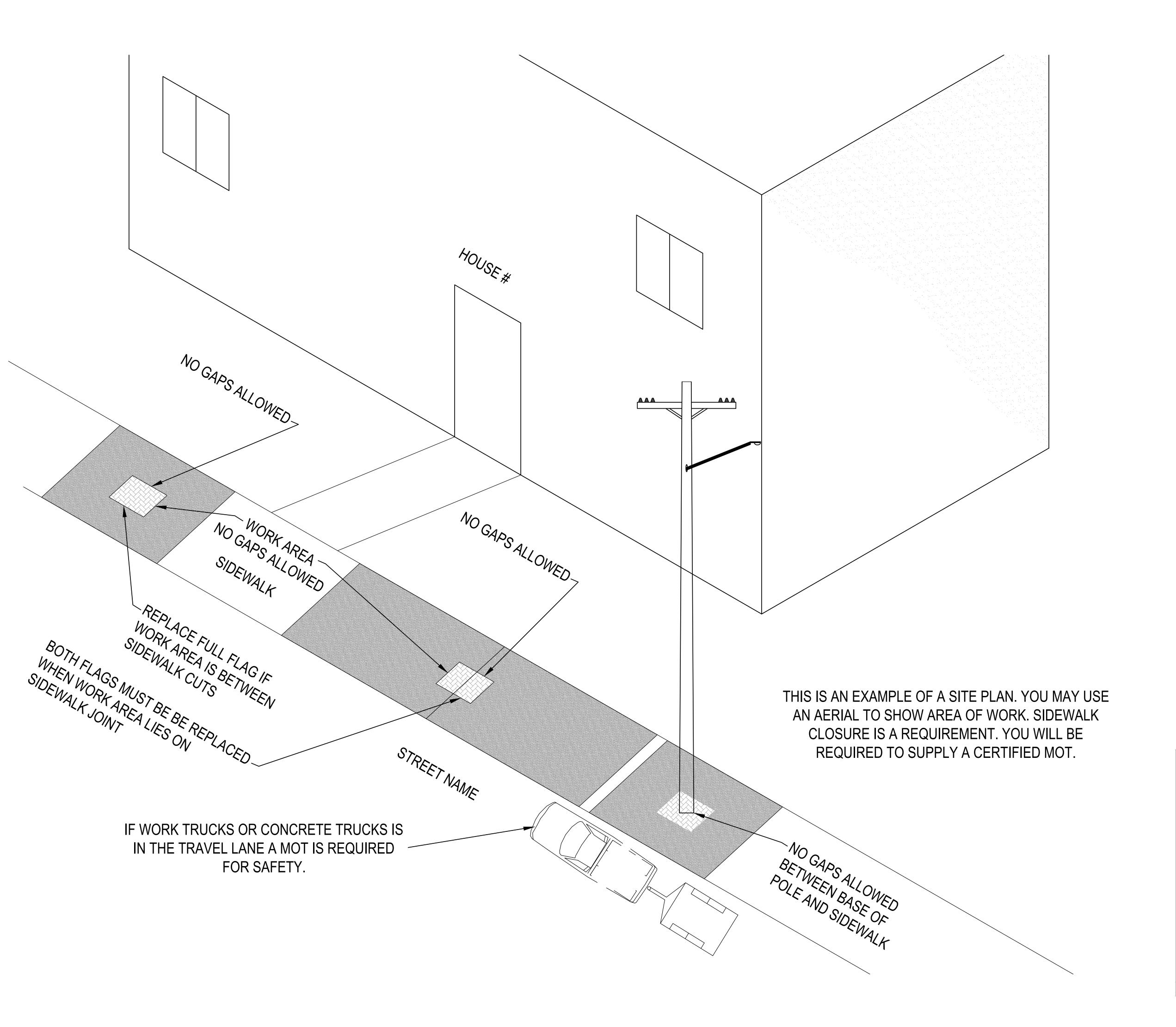


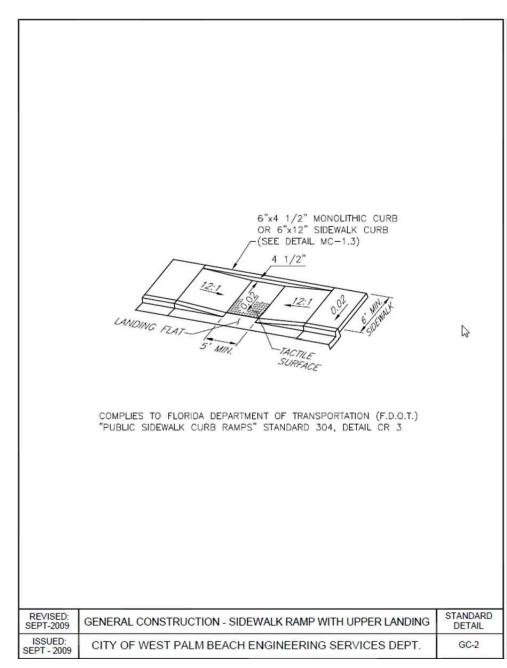
RESTORATION – CURRENT STANDARD



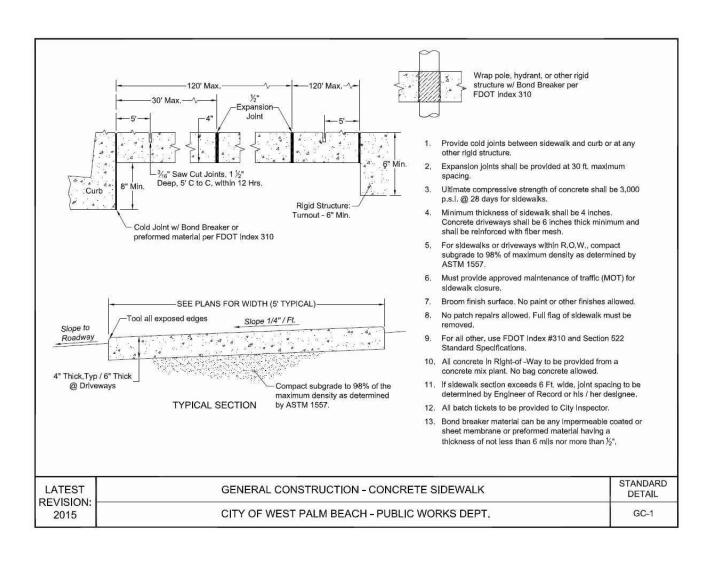
Trench & Roadway Restoration Including alleys

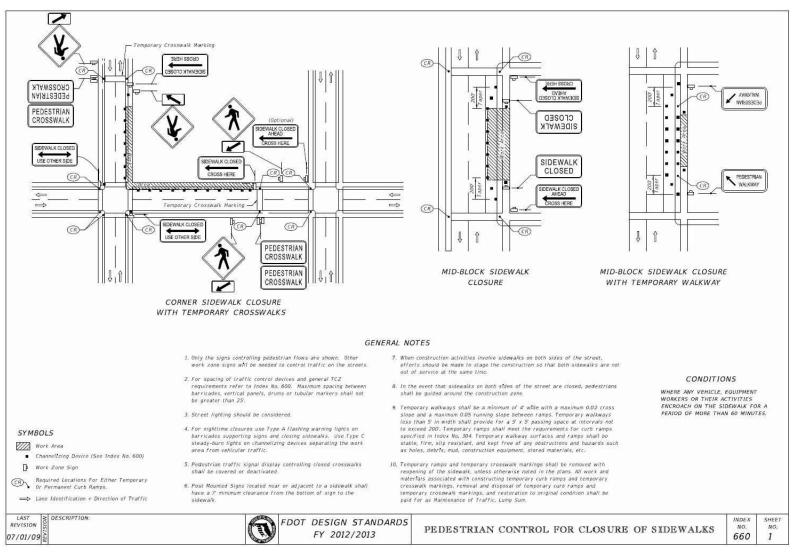






SIDEWALK RAMP MAY ALSO BE REQUIRED IF PREEXISTING



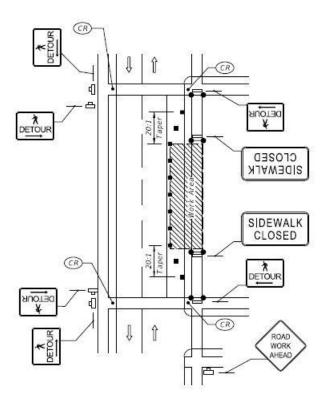


Sidewalk Closure MOT

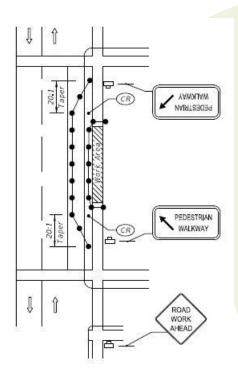




Sidewalk Closure MOT



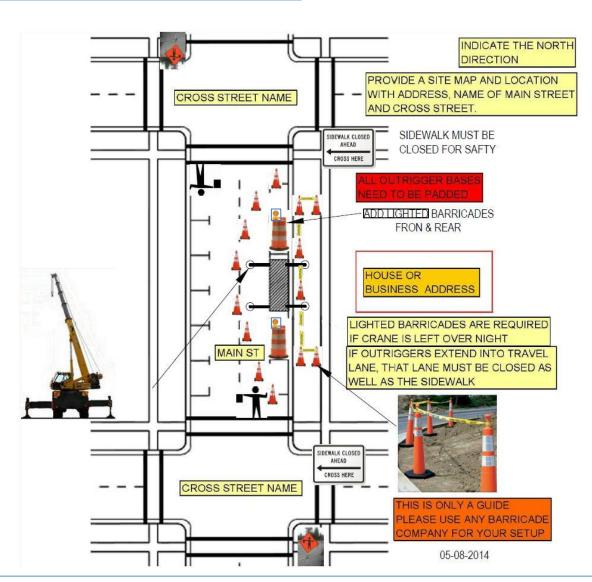




SIDEWALK DIVERSION



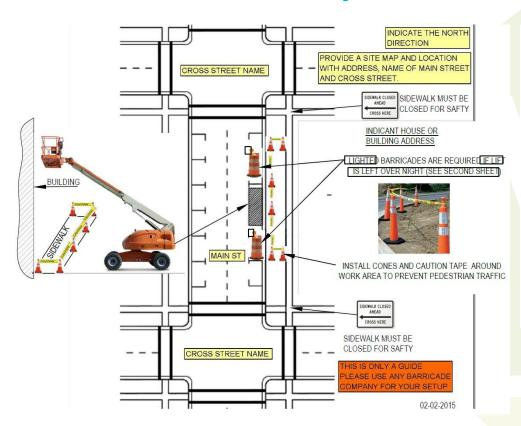
Examples of sidewalk or roadway obstructions Placement of crane



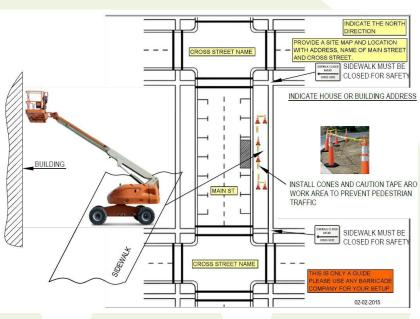


Placement of Bucket Lift

Roadway




Sidewalk



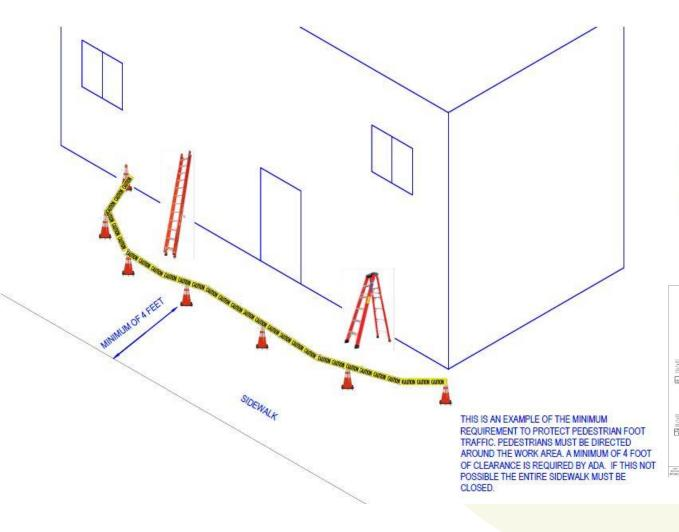



Placement of Swing Stage





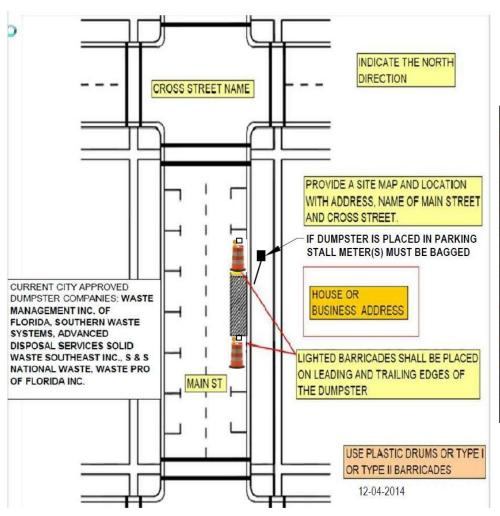
Placement of Ladders





WEST PALM BEACH

Placement of dumpster







Placement of a POD



Alley Closure





WEST PALM BEACH